# A Result Analysis of Compressive Sensing Based Channel Estimation for OFDM Systems under Long Delay Channels

Anubhav Pandey<sup>1</sup>, Swatantra Tiwari<sup>2</sup>

<sup>1</sup>Mtech Scholar, RIT Riwa, anubhav.pandey33@yahoo.com, India; <sup>2,</sup> HOD, RIT Riwa, swatantratiwari84@gmail.com, India;

Abstract – Technique that succeed in the next-generation wireless communication is known as Orthogonal frequency division multiplexing is a. Channel assessment is one of the key challenges in OFDM, since high-resolution channel estimation can significantly advance the equalization at the receiver and accordingly enhance the communication performances. However, its iterative intervention cancellation algorithm will experience performance loss especially under severely fading channels with long delay and has complexity supporting high-order modulations like 256 QAM, which may not accommodate the promising ultra-high meaning television service. To resolve this difficulty, a channel estimation method for OFDM in the structure of compressive sensing is planned in our work. Firstly, by exploiting the signal structure of recently proposed TDM-OFDM scheme, the auxiliary channel information is obtained. Secondly, we propose the auxiliary information based subspace pursuit (SP) algorithm to utilize a very small amount of frequency domain pilots embedded in the OFDM block for the precise channel assessment. Moreover, the obtain auxiliary channel information is adopted to reduce the complexity of the traditional SP algorithm. Simulation results demonstrate a significant reduction of the number of pilots comparative to least-squares channel assessment and supporting high-order modulations like 256 QAM.

Keywords: Rayleigh Fading, Frequency Selective Fading, Delay Spread.

# I. Introduction

These OFDM is a signaling technique which has been applied broadly in the wireless communication systems by reason of its ability to maintain the effective transmission and highly efficient bandwidth utilization which is in the presence of various channel impairments one of them is a frequency discerning fading. In the OFDM systems existing spectrum are divided into the many orthogonal and sub-channels, which are instantaneously used in the data transmission. In this method the inter-symbol interference which is induced due to frequency discerning channels can be reduced by adding the cyclic prefix (CP) [1]. In the OFDM system, channel estimation is essential to obtain the channel state information (CSI), for reducing the bit error speed and to achieve the distortion of a smaller amount of output data. There are different methods that are used to channel estimation such as: with or without a need to parametric models, sightless or pilot based technique, and frequency or/and time domain study, adaptive or non adaptive techniques. Among these mentioned methods, channel

estimation in the OFDM systems that is often done in frequency domain using pilot symbols or instruction data [2]. The least square and minimum mean-square error (MMSE) is expected linear channel inference technique which is based on the pilot arrangement. The LS process is less complex and simple respect to the other methods and accordingly is used to channel estimation, but it has a serious weakness that is more responsive to the channel noise. MMSE estimator has a better performances than LS process but it's suffer from a high computational difficulty since it requires knowledge of the channel statistics and signal-to-noise ratio (SNR) [3]. Some dissimilar methods have been developed to decrease the complexity and also improve performance of the MMSE estimation such as customized MMSE and singular value decomposition (SVD) [4-5]. 1n 2006 Noh et al. planned a technique to decomposing the covariance matrix to the easy and in simple low order sub matrix hence they can reduce the complexity of MMSE method [6]. Hsieh used a comb type of the pilot arrangement and second order exclamation technique channel estimation [7]. Coleri et

al. compared to the results of many exclamation method channel estimation with the Rayleigh loss such as linear, cubic, second order ,low pass filtering and spline interpolation technique The freshly establish principle and technique of compressed sensing (CS) allows the efficient rebuilding of sparse signals from extremely limited number of measurements [1, 2]. has gained a rapid-increasing the interest in the applied mathematics. In this, we apply CS to pilot-based channel estimation in the highly mo-bile environments. We reflect on pulseshaping multi carrier system, which is include orthogonal frequency-division multiplexing (OFDM) as the special case [3]. In Conventional methods for channels estimation (e.g., [4]) is not capable to use the inherent scarcity of transmission channel which is by the reason of the sparse distribution of scatters in space. As we will express, CS gives a positive way for exploiting this lack in order to less the number of pilots and, hence, increase spectral effectiveness.

# II. Method

Compressive Sensing Orthogonal Frequency Division Multiplexing (CS-OFDM), developed by Cisco, is an open model for broadband wireless Internet services. CS-OFDM increases subscriber coverage for high-speed, high-reliability Internet, packet local, long space telephony services and Virtual Private Network access. CSOFDM also lowers the price of provisioning and deploy infrastructure for a wireless network, and utilizes multipath signals to enhance or rebuild transmitted signals, radically increasing overall system performance and scalability for service providers.

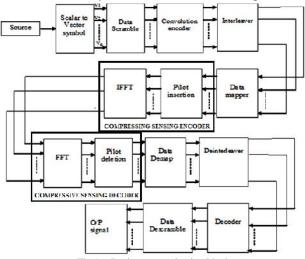


Fig 1 :- Basic communication block

This permits for high data throughput in a smallest amount of Radio Frequency spectrum and supports extreme multipath issues active in obstructed or partially obstructed non-line-of-sight surroundings. Similar to conventional OFDM, in CS-OFDM, the modulated symbols are process block-by-block. Suppose that there are N=LM modulated symbols in one block. Different from traditional OFDM, CS-OFDM further separate the length N block into Vector Block (VB), where each VB has size M. in its place of doing IFFT of size N as in traditional OFDM, CS-OFDM does section wise vector IFFT of size over the VBs. The IFFT size is decrease from N to L by M time. This IFFT size decrease also reduces the PAPR. It has the merit of Low PAPR and price decline for transceiver structural design.

In channel Estimation PN sequence is added with Each OFDM Subcarriers. Using TFT we construct the channel parameters and estimate for transmission signal to receiver.

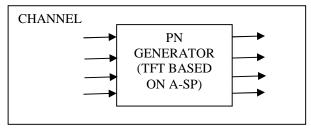


Fig 2 Propagation Characteristics Of Mobile Radio Channel

A representation of radio channel, the expected signal would consist of simply a single direct path signal, which would be a ideal rebuilding of the transmitted signal. However, in a real channel the signal is customized throughout transmission. The expected signal consists of a group of refracted, reflected, attenuated, and diffracted replica of the transmit signal. On top of all this, the channel add noise to the signal and can cause a transfer in carrier frequency if either of transmitter or receiver is moving.

### II.1. Rayleigh Fading

In radio connection, the RF signal from transmitter might be reflect from substance such as hills, building, or vehicles. These provide increase to multiple transmission paths at receiver. Figure 3.2 shows several of the possible ways in which multipath signals can arise. The relative phase of multiple reflects signals can cause positive or destructive interference at the receiver. This is experience over very small distances, which is known the term fast fading. These variations can vary from10-30dB over a short distance. The Rayleigh allocation is commonly used to explain the statistical time changeable nature of the received signal power. It describes the probability of the signal level being received due to fading.

## II.2. Frequency Selective Fading

In every radio transmission, channel spectral response is not flat. It has dips or fades in the response due to reflection causing cancellation of certain frequencies at the receiver. Reflections off near-by stuff can lead to multipath signals of a like signal power as the direct signal. This can effect in deep nulls in the received signal power due to disparaging interference. For narrow

Copyright © 2012: IJAECE (www.ijaece.com)

bandwidth transmissions if the null in the frequency response happen at the transmission frequency after that the overall signal can be lost. This can be partially overcome in two ways. By spread spectrum as in case of CDMA or transmitting a wide bandwidth signal, any dips in spectrum only result in a little loss of signal power, rather than a total loss. One more technique is to split the transmission up into several carrier carrying low rate data, as is done in an OFDM/ COFDM.

#### II.3. Delay Spread

The received radio signal from a transmitter consist of typically a direct signal plus signals reflected off object such as buildings, mountains, and other structures. The reflected signals appear at a later time than the straight signal because of the extra path length, giving rise to a slightly diverse arrival time of transmitted pulse. The signal energy confined to a narrow pulse is spreading over a longer time. Delay increase is a calculate of how the signal power is spread over the time among the arrival of the first and last multipath signal see by the receiver. In a digital system, the delay spread can guide inter-symbol interference. Because of late multipath signal overlapping symbols that follow. This can cause significant inaccuracy in high bit rate systems, especially when use time division multiplexing .As the transmitted bit rate is enlarged the amount inter symbol interference also increase. The effect starts to become very significant when the holdup spread is greater than 50% of bit time

## **III.** Result

Please insert your figures with "inline wrapping" text style, as in this template (see Fig. 1).

Please do not use colors in the figures unless it is necessary for the proper interpretation of your figures. Place figure captions below the figures; place table titles above the tables. Tables and figures must be centered. Large figures and tables may span both columns. If your figure has two parts, include the labels "(a)" and "(b)". Letters in the figure should be large enough to be readily legible when the drawing is reduced. Do not forget to include the label, unit for each axis and the legend when they are required. Use the abbreviation "Fig." even at the beginning of a sentence. Do not abbreviate "Table." Tables are numbered with Roman numerals. Please do not include captions as part of the figures. Do not put captions in "text boxes" linked to the figures. Do not put borders around the outside of your figures. Do not use color for the proper interpretation of your figures. The title of the Table must be centered; it has to be 8 pt typed The complication Order of A-SP for SARFT-8 channel 1.539269e+01

The difficulty Order of A-SP for IYU-VB channel 1.584223e+01

The difficulty Order of SP 1.471766e+01

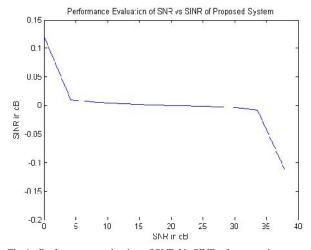


Fig 4:- Performance evaluation of SNR Vs SINR of proposed system

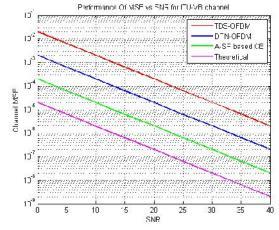


Fig 5 Performance of MSE vs SNR for ITU-VB channel

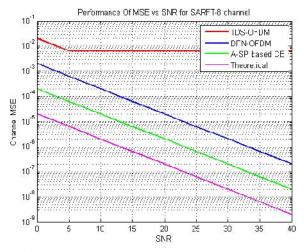
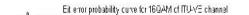


Fig 6 Performance of MSE vs SNR for SARFT-8 channel

International Journal of advancement in electronics and computer engineering (IJAECE) Volume 5, Issue 5, Sep 2016, pp.992-996, ISSN 2278 -1412 Copyright © 2012: IJAECE (www.ijaece.com)

Bit error probability curve for 2560AM of ITU-VB channel 'n A ..... Proposed-256GAM DPN-255CAM ۰0 TD3-256QAM 0 Bit Error Rate 0 Ó °0 O) · 01 15 Es/Nu. cB

Fig 7 Bit error probability curve for 256QAM of ITU-VB Channel



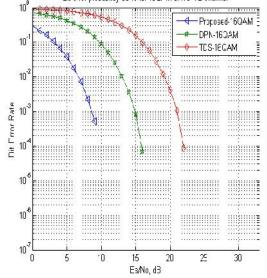


Fig 8 Bit error probability curve for 16QAM of ITU-VB Channel

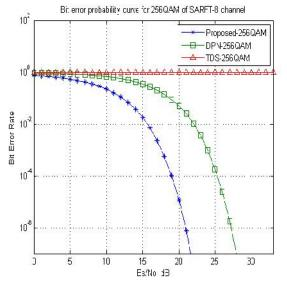


Fig 9 Bit error probability curve for 256QAM of SARFT-8 Channel

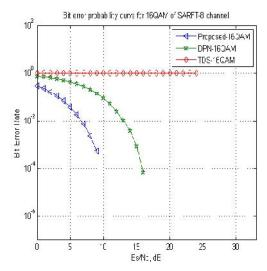


Fig 10 Bit error probability curve for 16QAM of SARFT-8 Channel

# **IV.** Conclusion

We have projected a channel estimation procedure based on the recently introduced principle of compressed sensing (cs). Our results show that CS makes it likely to develop the "delay-Doppler sparsity" of wireless channels for a decrease of the quantity of pilots required for channel estimation within multicarrier systems. The MSE performance of this technique exposed the conventional scheme and is lock to the CRLB by exploiting the simultaneously time-domain PN progression and rate of recurrence province pilots. Simulation consequences show that the proposed scheme has a good BER presentation in equally stationary and mobile scenarios and can work the 256 QAM, especially when the maximum channel interruption extend is fairly close to or even larger than the GI length.

### References

- Error-Correction, Data Framing, Modulation and Emission Methods for Digital Terrestrial Television Broadcasting, ITU-R BT. 1306-6 Standard, Dec. 2011.
- [2] J. Song et al., "Technical review on Chinese digital terrestrial television broadcasting standard and measurements on some working modes," IEEE Trans. Broadcast., vol. 53, no. 1, pp. 1–7, Feb. 2007.
- [3] L. Dai, Z. Wang, and Z. Yang, "Next-generation digital television terrestrial broadcasting systems: Key technologies and research trends," IEEE Commun. Mag., vol. 50, no. 6, pp. 150–158, Jun. 2012.
- [4] B. Ai et al., "On the synchronization techniques for wireless OFDM systems," IEEE Trans. Broadcast., vol. 52, no. 2, pp. 236– 244, May 2006.
- [5] L. He, F. Yang, C. Zhang, and Z. Wang, "Synchronization for TDSOFDM over multipath fading channels," IEEE Trans. Consum. Electron., vol. 56, no. 4, pp. 2141–2147, Nov. 2010.
- [6] J. Wang, Z. Yang, C. Pan, and J. Song, "Iterative padding subtraction of the PN sequence for the TDS-OFDM over broadcast channels," IEEE Trans. Consum. Electron., vol. 51, no. 11, pp. 1148–1152, Nov. 2005.

- [7] K. Yan, F. Yang, C. Pan, and J. Song, "Reception quality prediction in a single frequency network for the DTMB standard," IEEE Trans. Broadcast., vol. 58, no. 4, pp. 629–636, Dec. 2012.
- IEEE Trans. Broadcast., vol. 58, no. 4, pp. 629–636, Dec. 2012.
  [8] L. Vangelista et al., "Key technologies for next-generation terrestrial digital television standard DVB-T2," IEEE Commun. Mag., vol. 47, no. 10, pp. 146–153, Oct. 2009.
- [9] J. Fu, J. Wang, J. Song, C. Pan, and Z. Yang, "A simplified equalization method for dual PN-sequence padding TDS-OFDM systems," IEEE Trans. Broadcast., vol. 54, no. 4, pp. 825–830, Dec. 2008.
- [10] L. Dai, Z. Wang, and Z. Yang, "Compressive sensing based time domain synchronous OFDM transmission for vehicular communications," IEEE J. Sel. Areas Commun., vol. 31, no. 9, pp. 460–469, Sep. 2013.
- [11] S. Li, J. Xiong, L. Gui, and Y. Xu, "A generalized analytical solution to channel estimation with intersymbol interference cancelation and cochannel interference cancelation for single input single output/multiple input single output digital terrestrial multimedia broadcasting systems," IEEE Trans. Broadcast., vol. 59, no. 1, pp. 116–128, Mar. 2013.
- [12] J. Xiong, L. Gui, H. Liu, and P. Cheng, "On channel estimation and equalization in 2x1 MISO TDS-OFDM based terrestrial DTV systems," IEEE Trans. Broadcast., vol. 58, no. 1, pp. 130–138, Mar. 2012.
- [13] L. Dai, Z. Wang, and Z. Yang, "Time-frequency training OFDM with high spectral efficiency and reliable performance in high speed environments," IEEE J. Sel. Areas Commun., vol. 30, no. 4, pp. 695–707, May 2012.
- [14] C. Pan, L. Dai, and Z. Yang, "Unified time-frequency OFDM transmission with self interference cancellation," IEICE Trans. Fund., vol. E96-A, no. 4, pp. 807–813, Apr. 2013.